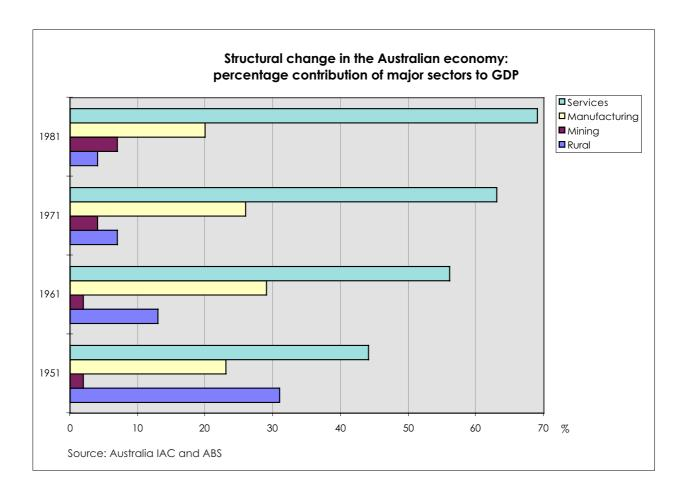
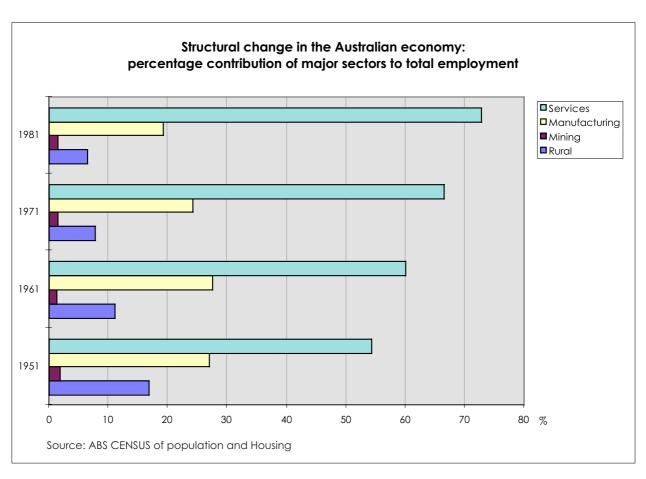


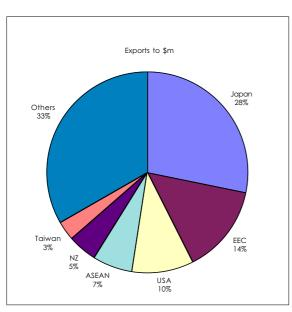
Dirk Waldik, K7

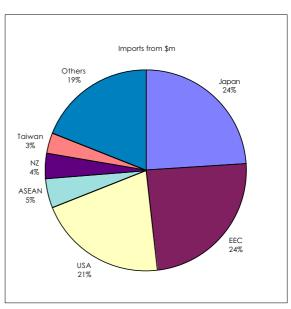




Dirk Waldik, K7

The distribution of exports and imports by major country groups and commodities, 1985-86

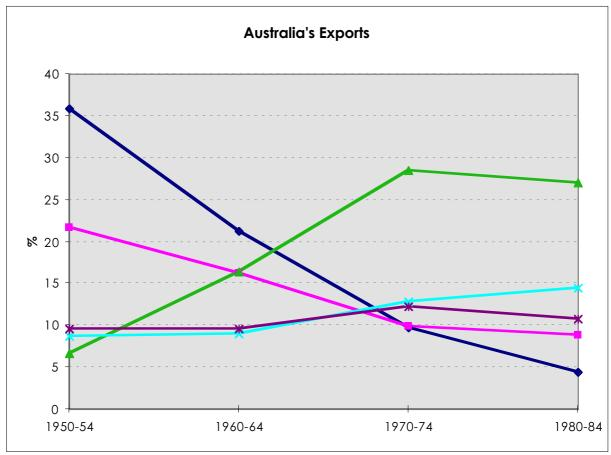


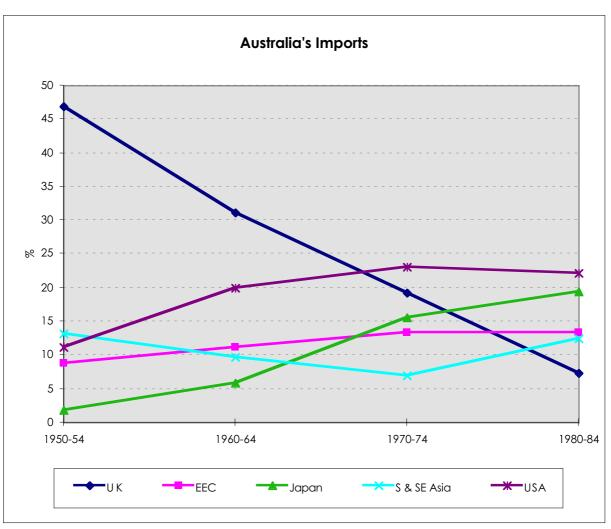


Major products:

| Exports | \$m | % | Imports | \$m | % |
|---------------------------------|-------|------|--------------------------------|--------|------|
| Coal, coke and briquettes | 5 252 | 16.0 | Machinery | 10 765 | 31.0 |
| Metalliferous ores and | | | Miscellaneous manufactured | | |
| metal scrap | 4 855 | 14.8 | articles | 4 669 | 13.5 |
| Cereals and cereal preperations | 3 940 | 12.0 | Transport equipment | 4 377 | 12.6 |
| Textile fibres and their wastes | 3 207 | 9.8 | Chemicals and related products | 3 024 | 8.7 |

Source: ABS Exports Australia, Annual Summary; Imports Australia, Annual Summary





Dirk Waldik, K7